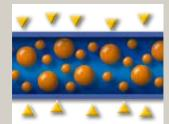
Hoses and tubing range

Always ideally connected.

Media

All liquid or gaseous media which flow through the hose or influence it from outside must be taken into account when choosing the hose. Chemicals can have detrimental effects (swelling, stress-cracking, etc.) on the hose materials. A prior test is therefore important. Your technical advisor will be happy to help you. For non-standard requirements, we advise you to test the hoses under operating conditions. In this way you can ensure that there are no adverse effects on the hose strength arising from extreme temperatures or chemical mixtures and the concentration thereof.



Flexibility

All thermoplastic materials are flexible up to a certain degree. Depending on the type, our hoses can therefore be used for a wide range of tasks. Ultraflexible hoses are suitable for applications with small bend radii and a high degree of movement. For example, relatively rigid or stronger tubing is the better choice for static applications with little movement but higher working pressures are required.

Flow

The flow quantity required by the attached consumer is an important criterion for hose selection. The appropriate choice of hose cross-section for the medium and flow volume is dependent on this.

As a rule of thumb: the flow rate of the hose must always be greater than the flow rate of all consumers in the circuit.

Working Pressure

From the established bursting pressure at room temperature (20°C), integration of a working pressure safety factor can be calculated. For the max, working pressure, all criteria affecting the hose when in use must be observed. The most important criteria include overload through bending and stretching, and hose fatigue caused by use, as well as maintenance of extruder tolerances and production variables. Nycoil works with the highest grade polymer materials and to the latest production standards. In order to guarantee the high standard of quality, all relevant para-

hose characteristics are checked both during and after the production process.









Working temperature

The working temperature, i.e. the temperature range in which the hose is used, is also a major factor in hose selection. A point to note is that the burst pressure – and therefore also the safe working pressure – falls significantly as temperatures rise.

Space-Saving Storage

Our straight hoses are rolled, packed on cardboard holders, and delivered in boxes – for space-saving storage and quick materials access.



WWW.TEESING.COM | +31 70 4130 750

Our hose qualities at a glance.

RECTULASTIC made of Nylon 12 (Polyamid) Straight hoses or coiled hoses; multicolored dual and quadruple; unprecedented return force; small twists and therefore requires minimum space; light weight; resistant to organic and inorganic materials.



RECTUFLEX made of Polyurethan

Straight hoses or coiled hoses; multicolored dual and quadruple; extremely flexible; resistant to buckling; no change in cross-section; max. working length equal to 80% of stretch length; coiled hoses are supplied with swivel fittings and buckling protection on both ends.






SUPERBRAID®


Polyurethan Inner Braided Hose

Straight hoses or coiled hoses; as flexible as the conventional PU hose – from -40°C to +75°C – even with fabric inlay; extremely small twist diameter; coiled hoses are supplied with pre-assembled swivel fittings and buckling protection.












ULTRA-LITE SUPERBRAID®

Polyurethane Inner Braided Hose

Straight hoses; fittings for easy self-assembly; much lighter than the SUPERBRAID® hose and therefore even more flexible and easy to use; highly resistant to temperature (-40°C to +75°C); extremely small twist diameter.





RECTUSOFT made of highly flexible PVC, with Polyester Fibre Reinforcement (TÜV-tested) Straight hoses or coiled hoses; extremely flexible, even at ultra-low temperatures; highly resistant to tears and pressure; light weight and easy operation makes this hose ideal for operating compressed air tools.

Fittings


Many hoses are available completely assembled with different fittings. Please check article description.







Hoses / Tubing





Nylon 12 Straight and Coiled Hoses

RECTULASTIC

Technical Description

RECTULASTIC hoses from Nycoil for safer, more efficient air power transmission.

Special Physical Features

- Light weight (specific weight 9x lower as copper)
- Wide temperature range
- High resistance against moisture
- Saltwater insensitive
- Long service time
- Highly elasticity

Mechanical Features

- High vibration prevention
- Perfect abrasion resistance High compression characteristics
- · Low flow reduction for all kind of media
- Precise tolerances
- Constant solidity
- Resists kinking

Applications

- Compressed air
- Lubrication grease/oil
- Gasoline
- Hydraulic
- VacuumChemicals (on request)

Advantages

- Quick assembly possible
- Straight hoses ideal for Push-In-System
- Light weight
- Low pressure drop
- Different colors for identification
- Good storage possibility due to box packing (straight hoses)
- High abrasion resistance
- Self-retracting. Coiled Hose automatically recoils to a fraction of its working length
- Small bending diameter
- Resistant to oil, gasoline, grease and abrasion

Temperature range:

-40°C up to +90°C

Maximum operating pressure: see chart

Tubing assembled:

-20°C up to +70°C

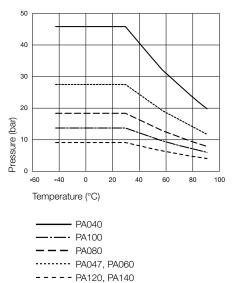
All technical data refers to air applications. We will gladly assistant you for other media.

Flow diagrams

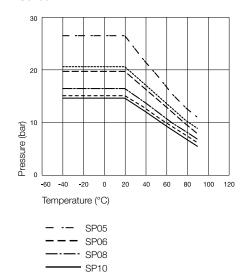
Relation Working Pressure / Temperature

The pressure specifications apply only for the hose and not for the connection fittings.

Straight



Coiled



----- SP12 ---- SP16



Straight Hoses				RE	CTULASTIC
	Inside x Outside ø mm	Coil Outside Diameter mm	Working Length in m	Part Number Blue**	Part Number Red*
	2,0 x 4,0		25	PA040/025/03	PA040/025/02
	2,0 x 4,0		50	PA040/050/03	PA040/050/02
	2,0 x 4,0		100	PA040/100/03	PA040/100/02
	2,7 x 4,0		25	PA047/025/03	PA047/025/02
	2,7 x 4,0		50	PA047/050/03	PA047/050/02
	2,7 x 4,0		100	PA047/100/03	PA047/100/02
	4,0 x 6,0		25	PA060/025/03	PA060/025/02
	4,0 x 6,0		50	PA060/050/03	PA060/050/02
	4,0 x 6,0		100	PA060/100/03	PA060/100/02
	6,0 x 8,0		25	PA080/025/03	PA080/025/02
	6,0 x 8,0		50	PA080/050/03	PA080/050/02
	6,0 x 8,0		100	PA080/100/03	PA080/100/02
	8,0 x 10,0		25	PA100/025/03	PA100/025/02
	9,5 x 12,0		25	PA120/025/03	PA120/025/02
	12,0 x 14,0		25	PA140/025/03	PA140/025/02

* Hoses in black or transparent available on request.

Coiled Hoses without Fittings

RECTULASTIC

	Inside x Outside ø mm	Coil Outside Diameter mm	Max. Working Length in m	Approx. Coils	Part Number
	3,1 x 4,7	38	2,5	36	SP05/025
	3,1 x 4,7	38	5	72	SP05/050
	3,1 x 4,7	38	7,5	108	SP05/075
	3,1 x 4,7	38	10	144	SP05/100
11	4,8 x 6,3	75	2,5	15	SP06/025
11	4,8 x 6,3	75	5	30	SP06/050
11/2	4,8 x 6,3	75	7,5	45	SP06/075
	4,8 x 6,3	75	10	60	SP06/100
	4,8 x 6,3	75	15	90	SP06/150
	4,8 x 6,3	75	22,5	140	SP06/225
	6,3 x 7,9	75	2,5	15	SP08/025
	6,3 x 7,9	75	5	30	SP08/050
	6,3 x 7,9	75	7,5	45	SP08/075
	6,3 x 7,9	75	10	60	SP08/100
	6,3 x 7,9	75	15	90	SP08/150
	6,3 x 7,9	75	22,5	135	SP08/225



Coiled Hoses without Fittings

RECTULASTIC

Q	

Inside x Outside ø mm	Coil Outside Diameter mm	Max. Working Length m	Approx. Coils	Part Number
7,9 x 9,5	115	2,5	10	SP10/025
7,9 x 9,5	115	5	20	SP10/050
7,9 x 9,5	115	7,5	30	SP10/075
7,9 x 9,5	115	10	40	SP10/100
7,9 x 9,5	115	15	60	SP10/150
7,9 x 9,5	115	22,5	90	SP10/225
9,5 x 11,8	140	2,5	8	SP12/025
9,5 x 11,8	140	5	15	SP12/050
9,5 x 11,8	140	7,5	23	SP12/075
9,5 x 11,8	140	10	31	SP12/100
9,5 x 11,8	140	15	46	SP12/150
9,5 x 11,8	140	22,5	70	SP12/225
12,7 x 15,8	220	5	10	SP16/050
12,7 x 15,8	220	7,5	15	SP16/075
12,7 x 15,8	220	10	20	SP16/100
12,7 x 15,8	220	15	30	SP16/150
12,7 x 15,8	220	22,5	56	SP16/225

Completely assembled with Swivel Fittings

RECTULASTIC

	Inside x Outside ø mm	Coil Outside Diameter mm	Max. Working Length m	Approx. Coils	Part Number
	3,1 x 4,7 R1/8	38	2,5	36	SP05/025/DV
A CONTRACTOR OF	3,1 x 4,7 R1/8	38	5	72	SP05/050/DV
	3,1 x 4,7 R1/8	38	7,5	108	SP05/075/DV
	3,1 x 4,7 R1/8	38	10	144	SP05/100/DV
	4,8 x 6,3 R1/4	75	2,5	15	SP06/025/DV
	4,8 x 6,3 R1/4	75	5	30	SP06/050/DV
	4,8 x 6,3 R1/4	75	7,5	45	SP06/075/DV
	4,8 x 6,3 R1/4	75	10	60	SP06/100/DV
	4,8 x 6,3 R1/4	75	15	90	SP06/150/DV
	4,8 x 6,3 R1/4	75	22,5	140	SP06/225/DV
	6,3 x 7,9 R 1/4	75	2,5	15	SP08/025/DV
	6,3 x 7,9 R 1/4	75	5	30	SP08/050/DV
	6,3 x 7,9 R 1/4	75	7,5	45	SP08/075/DV
	6,3 x 7,9 R 1/4	75	10	60	SP08/100/DV
	6,3 x 7,9 R 1/4	75	15	90	SP08/150/DV
with swivel fittings	6,3 x 7,9 R 1/4	75	22,5	135	SP08/225/DV
and spring guards (Type DV)					



TEESING WWW.TEESING.COM

Completely assembled with Swivel Fittings

RECTULASTIC

	Inside x Outside ø mm	Coil Outside Diameter mm	Max. Working Length m	Approx. Coils	Part Number
	7,9 x 9,5 R 1/4	115	2,5	10	SP10/025/DV
MUMILIUM CONTRACTOR	7,9 x 9,5 R 1/4	115	5	20	SP10/050/DV
	7,9 x 9,5 R 1/4	115	7,5	30	SP10/075/DV
	7,9 x 9,5 R 1/4	115	10	40	SP10/100/DV
	7,9 x 9,5 R 1/4	115	15	60	SP10/150/DV
	7,9 x 9,5 R 1/4	115	22,5	90	SP10/225/DV
	9,5 x 11,8 R 3/8	140	2,5	8	SP12/025/DV
	9,5 x 11,8 R 3/8	140	5	15	SP12/050/DV
	9,5 x 11,8 R 3/8	140	7,5	23	SP12/075/DV
	9,5 x 11,8 R 3/8	140	10	31	SP12/100/DV
	9,5 x 11,8 R 3/8	140	15	46	SP12/150/DV
	9,5 x 11,8 R 3/8	140	22,5	70	SP12/225/DV
	12,7 x 15,8 R 1/2	220	5	10	SP16/050/DV
	12,7 x 15,8 R 1/2	220	7,5	15	SP16/075/DV
	12,7 x 15,8 R 1/2	220	10	20	SP16/100/DV
with swivel fittings	12,7 x 15,8 R 1/2	220	15	30	SP16/150/DV
and spring guards (Type DV)	12,7 x 15,8 R 1/2	220	22,5	47	SP16/225/DV

Completely assembled with Coupling and Plug

RECTULASTIC

	Inside x Outside ø mm	Coil Outside Diameter mm	Max. Working Length m	Approx. Coils	Part Number
1700 m	6,3 x 7,9	75	2,5	15	SP08/025/K+S
ALL THE REAL PROPERTY AND A	6,3 x 7,9	75	5	30	SP08/050/K+S
	6,3 x 7,9	75	7,5	45	SP08/075/K+S
	6,3 x 7,9	75	10	60	SP08/100/K+S
	6,3 x 7,9	75	15	90	SP08/150/K+S
	6,3 x 7,9	75	22,5	135	SP08/225/K+S
	7,9 x 9,5	115	2,5	10	SP10/025/K+S
	7,9 x 9,5	115	5	20	SP10/050/K+S
ESD	7,9 x 9,5	115	7,5	30	SP10/075/K+S
	7,9 x 9,5	115	10	40	SP10/100/K+S
	7,9 x 9,5	115	15	60	SP10/150/K+S
	7,9 x 9,5	115	22,5	90	SP10/225/K+S
	9,5 x 11,8	140	2,5	8	SP12/025/K+S
	9,5 x 11,8	140	5	15	SP12/050/K+S
	9,5 x 11,8	140	7,5	23	SP12/075/K+S
	9,5 x 11,8	140	10	31	SP12/100/K+S
with 26 series coupling and plug	9,5 x 11,8	140	15	46	SP12/150/K+S
with spring guards	9,5 x 11,8	140	22,5	70	SP12/225/K+S



 Λ Please consider our security advices on the pages 12/13 Λ





Polyurethane Straight and Coiled Hoses

RECTUFLEX

Hoses / Tubing



Technical Description

Nycoil polyurethane hose was developed to eliminate the two most common limitations of nylon self-storing hoses, kinking and abrasion resistance. This lightweight, yet extremely durable hose is ideal for use in tough work areas or highly mobile applications.

Special Physical Features

- Light weight (specific weight 9x lower as copper)
- Wide temperature range
- High resistance against moisture
- Saltwater insensitive
- Long service

Mechanical Features

- High vibration prevention
- Perfect abrasion resistance
- High compression characteristics
- Low flow reduction for all kind of media Constant solidity

Applications

- Compressed Air Lubrication grease/oil Gasoline
- Hydraulics
- Vacuum
- Chemicals (on request) Food and beverage (on request)

Advantages

- Quick assembly possible
- Light weight
- · Low pressure drop
- Different colors for identification
- Good storage possibility due to box packing (straight hoses)
- High abrasion resistance
- Very small bending radius and tight coil diameter economizes on work and storage space
- Working length is 80% of total hose length
- 25 % lighter than rubber
- Specially developed swivel fittings offer lowest
- possible air flow restrictions
- Superior elasticity and coil memory

Working Temperature Hose:

-40°C up to +75°C

Working Temperature Hose Assembled: -20°C up to +70°C

Maximum operating pressure: see chart

Durometer: 95 Shore A

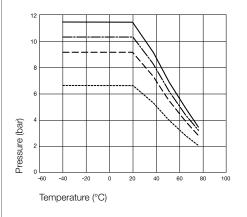
All technical data refers to air applications. We will gladly assistant you for other media.

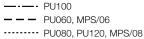
Flow diagrams

Relation Working Pressure / Temperature

The pressure specifications apply only for the hose and not for the connection fittings.

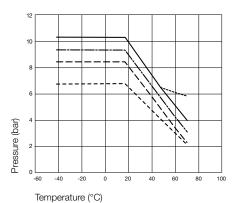
Straight





- PU040

Coiled



- PU10, PU19 ----- PU15, MPC06 --- PU12 ----- PU08 ---- MPC08



Straight Hoses				R	ECTUFLEX
	Inside x Outside ø mm	Coil Outside Diameter mm	Working Length m	Part Number Blue*	Part Number Red*
	2,5 x 4,0		25	PU040/025/03	PU040/025/02
	2,5 x 4,0		50	PU040/050/03	PU040/050/02
	2,5 x 4,0		100	PU040/100/03	PU040/100/02
	4,0 x 6,0		25	PU060/025/03	PU060/025/02
	4,0 x 6,0		50	PU060/050/03	PU060/050/02
	4,0 x 6,0		100	PU060/100/03	PU060/100/02
	6,0 x 8,0		25	PU080/025/03	PU080/025/02
	6,0 x 8,0		50	PU080/050/03	PU080/050/02
)	6,0 x 8,0		100	PU080/100/03	PU080/100/02
	6,5 x 10,0		25	PU100/025/03	PU100/025/02
	9,0 x 12,0		25	PU120/025/03	PU120/025/02

* Hoses in black or transparent available on request.

Multicolor straight	R	ECTUFLEX			
	Inside x Outside ø mm	Coil Outside Diameter mm	Working Length m	Part Number 2-color	Part Number 4-color
	4,0 x 6,0		25	MPS02/06/025	MPS04/06/025
And a local division of the local division o	6,0 x 8,0		25	MPS02/08/025	MPS04/08/025



Completely assembled

RECTUFLEX

	Inside x Outside ø mm	Coil Outside Diameter mm	Working Length m	Connection	Part Number
	5,0 x 8,0	40	2	G 1/4	PU08/020/DV
â.	5,0 x 8,0	40	3	G 1/4	PU08/030/DV
	5,0 x 8,0	40	4	G 1/4	PU08/040/DV
Ę	5,0 x 8,0	40	6	G 1/4	PU08/060/DV
	5,0 x 8,0	40	7,5	G 1/4	PU08/075/DV
	6,3 x 9,5	60	2	G 1/4	PU10/020/DV
	6,3 x 9,5	60	3	G 1/4	PU10/030/DV
	6,3 x 9,5	60	4	G 1/4	PU10/040/DV
2	6,3 x 9,5	60	6	G 1/4	PU10/060/DV
UUUUUUUUU	6,3 x 9,5	60	7,5	G 1/4	PU10/75/DV
	8,0 x 12,0	80	3	G 3/8	PU12/030/DV
5	8,0 x 12,0	80	4	G 3/8	PU12/040/DV
	8,0 x 12,0	80	6	G 3/8	PU12/060/DV
	8,0 x 12,0	80	7,5	G 3/8	PU12/075/DV
	9,5 x 15,0	110	3	G 3/8	PU15/030/DV
with straight extensions 508 mm	9,5 x 15,0	110	4	G 3/8	PU15/040/DV
and 127mm	9,5 x 15,0	110	6	G 3/8	PU15/060/DV
	9,5 x 15,0	110	7,5	G 3/8	PU15/075/DV
	12,0 x 19,0	110	6	R 1/2	PU19/060/DV
	12,0 x 19,0	110	7,5	R 1/2	PU19/075/DV

Multicolor coiled

RECTUFLEX

	Inside x Outside ø mm	Coil Outside Diameter mm	Working Length m	Part Number 2-color	Part Number 4-color
	4,0 x 6,0	60	2,5	MPC02/06/025	MPC04/06/025
	4,0 x 6,0	60	6	MPC02/06/060	MPC04/06/060
	4,0 x 6,0	60	7,5	MPC02/06/075	MPC04/06/075
NEW TO CONTRACT OF A					
	6,0 x 8,0	60	2,5	MPC02/08/025	MPC04/08/025
	6,0 x 8,0	60	6	MPC02/08/060	MPC04/08/060
	6,0 x 8,0	60	7,5	MPC02/08/075	MPC04/08/075





 Λ Please consider our security advices on the pages 12/13 Λ



Polyurethane Hose with Straight Extension

RECTUFLEX

Hoses / Tubing



Technical Description

The extremely elastic Nycoil polyurethane hose with straight extension (100 mm at the con- necting end, coils in various lengths, 2000 mm at the tool connection end) has the same favourable properties as our conventional coiled hoses: high shape recovery, low looping tendency, higher abrasion re- sistance, outstanding stability with very low empty weight. In addition, the straight extensions guarantee more freedom of movement and easier handling in the hard working process.

Advantages

- Extremely flexible resists kinking
- Impervious to abrasions, heat and oil
- Specially developed swivel fittings offer lowest
- possible air flow restrictionsSpecially designed retainer sleeve also provides
- strain relief
- Superior elasticity and coil memory
- Working length is 80% of total hose length
 Very small bending radius and tight coil diameter economizes on work and storage space
- 25% lighter than rubber easy handling
- Highly resistant to wear five times the life of rubber
- Low tension easy to work with
- Eases user fatigue
- Swivel fittings nickel plated
- Greater freedom of movement and easy handling through straight extensions at both ends
- Easy do-it-yourself assembly of couplings, plugs or fixed screw connections (on request with protective sleeve)

Applications

- Pneumatic control
- Air tools
- Assembly workstations
- Laboratories
- Electronic assemblies
- Robotics
- Machine tools
- InstrumentationAutomobile Industry

Working Temperature Hose:

-40°C up to +75°C

Working Temperature Hose Assembled: -20°C up to +70°C

Maximum operating pressure:

see chart

Durometer: 95 Shore A

Color:

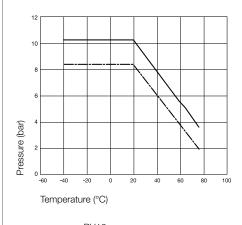
blue (Other colors available on request)

All technical data refers to air applications. We will gladly assist you for other media.

Flow diagrams

Relation Working Pressure / Temperature

The pressure specifications apply only for the hose and not for the connection fittings.







RECTUFLEX

Polyurethane Hose with Straight Extension

Inside x Outside ø mm	Nominal Outside Diameter mm	3 m* Part Number	6 m* Part Number	7,5 m* Part Number
6,3 x 9,5	60	PU10/230	PU10/260	PU10/275
8,0 x 12,0	60	PU12/230	PU12/260	PU12/275

* total hose length

Fittings		RECTUFLEX
	Easy do-it-yourself assembly for coupling and plug 25 Series for PU 10 and PU 12 hoses	Part Number
	Coupling with spring guard for PU10	25KAKU10SPN
	Coupling with spring guard for PU12	25KAKU12SPN
	Plug with spring guard for PU10	26SFKU10MXN
	Plug with spring guard for PU12	26SFKU12MXN
	Fixed screw connection with spring guard for PU10	SV17/10AN
	Fixed screw connection with spring guard for PU12	SV17/12AN
	Protective sleeve (black)	T1300-351BK




Polyurethane Inner Braided Hose



SUPERBRAID

Hoses / Tubing



heart the second se

Technical Description

Superbraid polyurethane recoil hose is extruded with an inner braid for additional strength. This "integral piece" process eliminates the need of bonding individual layers of hoses, braiding and cover which tend toseparate overtime due to bending, flexing and pulsating. Superbraid combines the durability of bulkier hoses with the kink resistance and elasti- city of polyurethane to make

a tough, long lasting hose that is user friendly. Superbraid can be used with either our barb and sleeve fittings or reusable polyurethane fittings.

Advantages

- Same flexibility as a polyurethane hose
- Usable at 15 bar (safety factor of 4 to 1)
- Flexible even at -40°C
- Highly kinking resistant; virtually undamaged by
- twisting or crushing • Extremely flexible and easy to use; minimizes worker fatigue
- Superior elasticity and coil memory
- Excellent abrasion resistance;
- 6 to 10 times better than rubber or nylon
- Factory applied thread sealant supplied on male swivel fitting
- Very small bending radius and tight coil diameter
- economizes on work and storage space
- Both fittings nickel plated

Working Temperature: -40°C up to +75°C

Maximum Operating Pressure: see chart

Durometer:

85 Shore A

Color:

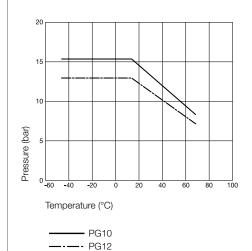
light blue -transparent-

All technical data refers to air applications. We will gladly assist you for other media.

Flow diagrams

Relation Working Pressure / Temperature

The pressure specifications apply only for the hose and not for the connection fittings.





SUPERBRAID

Straight Hoses

	Inside x Outside ø mm	Coil Outside Diameter mm	Working Length m	Connection	Part Number
	6,3 x 9,5		25		PG10/025
	7,9 x 11,7		25		PG12/025
with fabric lining					

Coiled Hoses

SUPERBRAID

	Inside x Outside ø mm	Coil Outside Diameter mm	Working Length m	Connection	Part Number
	6,3 x 9,5	42	3	G 1/4	PG10/030/DV
	6,3 x 9,5	42	6	G 1/4	PG10/060/DV
	6,3 x 9,5	42	7,5	G 1/4	PG10/075/DV
ANTER PERCIA	7,9 x 11,7	55	3	G 3/8	PG12/030/DV
	7,9 x 11,7	55	6	G 3/8	PG12/060/DV
	7,9 x 11,7	55	7,5	G 3/8	PG12/075/DV
with fabric lining					
		fully assembled wit	h 2x nickel-plated, swive	l screw connections	







Hoses / Tubing

Technical Description

Thanks to the special produc- tion techniques, this hose keeps what it promises, even after frequent use and under extreme conditions. Ultra-Lite is made of polyurethane which is rein-forced by a hose braid made of Dacron Polyester. Unlike conventional 3-layer textile hoses where the indi- vidual layers are not perma- nently bonded to each other, our Nycoil Ultra-Lite is specially made. The hose is heated and the different layers, textile and PU, melt to form a permanent bond with each other. Thanks to this process, the Ultra-Lite is extremely flexible and, above all, extremely durable. Its high level of flexibility and low weight make for easy handling. The Ultra-Lite retains it properties down to temperatures as low as -40°C.

Advantages

- Approx. 20% lighter than comparable hoses
- Further weight reduction through production of threaded couplings and hose nuts in light aluminium
- This allows us to reduce the total weight of the hose
- system, with all advantages of easy hose handling • Extremely flexible even down to -40°C
- Anti-kink
- Highly temperature-resistant
- Easy do-it-yourself assembly
- of couplings, plugs or fixed screw connections from various Rectus series (available with protective sleeve on request)

Working Temperature: -40°C up to +75°C

Maximum Operating Pressure: see chart

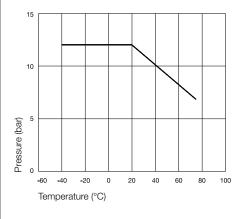
Color: yellow

All technical data refers to air applications. We will gladly assistant you for other media.

Flow diagrams

Relation Working Pressure / Temperature

The pressure specifications apply only for the hose and not for the connection fittings.





Straight Hose

ULTRA-LITE SUPERBRAID

	Inside x Outside ø mm	Coil Outside Diameter mm	Working Length m	Weight g/m	Part Number
	9,5 x 13,0		25	75	SU13/025/05
IN SUPERDRAID AV					
	12,7 x 17,4		25	127	SU17/025/05

Self-assembly connections for SU13

ULTRA-LITE SUPERBRAID

For matching protective sleeves for the protec- tion of the surfaces please refer to Page 350	Series	Flow at 6 bar (Pressure drop 0,5 bar) in I/min	Weight g	Part Number
	Coupling Series 1600	2100	100	1600KAKU13SPN
	Coupling Series 31	1060	90	31KAKU13SPN
	Coupling Series 1400	960	90	1400KAKU13SPN
	Plug Series 26 (1600)		50	26SFKU13MXN
	Plug Series 31		55	31SFKU13MXN
	Plug Series 23 (1400)		55	23SFKU13MXN
	fixed screw connection G 3/8		50	SV17/13AN
	fixed screw connection G 1/2 f. SU17		60	SV21/17AN



PVC Inner Braided Hose



RECTUSOFT

Hoses / Tubing

Straight Hoses



Technical Description

The new generation of highly flexible Rectus hoses consists of a textile-reinforced, 3-ply PVC hose with a smooth inner tube, polyester thread insert and abrasion-proof outer covering.

- Advantages Low weight
- Very high flexibility
- Highly resistant
- High resistance to pressure
- UV-resistant
- Long service life
- shock and tread- resistant, non-buckling
- mani- facturer's imprint with technical specifications
- TÜV-certified

Working Temperature: -15°C up to +60°C

Maximum Operating Pressure at +23°C: 15 bar

Bursting Pressure at +23°C: 63 bar

Color: light blue



Straight Hoses			F	RECTUSOFT
	Inside x Outside ø mm	Coil Outside Diameter mm	Package Unit	Part Number
	6,3 x 11,0	45	50	PVC06/050/03
	9,0 x 14,5	63	50	PVC09/050/03
and the second s				
	12,7 x 19,0	89	50	PVC12/050/03
	12,7 × 13,0	00		1 1012/030/03



Hose Accessories

Hose Cutter

	L	L1	Part Number
REC	79	25	RP71-00
E.			
(up to outside Diameter 14 mm)			

Swivelling Spring Guard

	Connection mm	HEX	Length	Version	Part Number
	R 1/8 3,1 x 4,7	11		Brass	DV10/05
	R 1/4 4,8 x 6,3	14		Brass	DV13/06
	R 1/4 6,3 x 7,9	14		Brass	DV13/08
	R 1/4 7,9 x 9,5	15		Brass	DV13/10
	R 3/8 9,5 x 11,8	19		Brass	DV17/12
	R 1/2 12,7 x 15,8	22		Brass	DV21/16

Fixed Spring Guard

	Connection mm	HEX	Length	Version	Part Number
	M 5 4,0 x 6,0	8	103	Brass	SV05/06
	G 1/8 4,0 x 6,0	12	103	Brass	SV10/06
	G 1/8 6,0 x 8,0	12	106	Brass	SV10/08
	G 1/4 4,0 x 6,0	17	103	Brass	SV13/06
	G 1/4 6,0 x 8,0	17	106	Brass	SV13/08
	G 1/4 8,0 x 10,0	17	119	Brass	SV13/10
20	G 1/4 9,0 x 12,0	17	123	Brass	SV13/12
with spring guard * with inner cone 45°					
	G 3/8 6,0 x 8,0 *	19	106	Brass	SV17/08
	G 3/8 8,0 x 10,0 *	19	119	Brass	SV17/10
	G 3/8 9,0 x 12,0 *	19	123	Brass	SV17/12



Hoses / Tubing

Reusable Swivel Fittings

	Connection mm	for Hose	Part Number
	G 1/4	PU08	PV13/08
	G 1/4	PU10	PV13/10
	G 3/8	PU12	PV17/12
	G 3/8	PU15	PV17/15
-			
swivelling			

Worm Drive Hose Clips

	Spread mm	Height mm	Part Number
	10-16	8	KA1016
	12 - 22	8	KA1222
	16 - 27	8	KA1627
	23 - 35	9	KA2335
	30 - 45	9	KA3045
	32 - 50	12	KA3250
	40 - 60	12	KA4060
	50 - 70	12	KA5070
	60 - 80	12	KA6080

,O'-Clips

	Spread mm	Height mm	Part Number
	5 - 7	6	KB0507
	7 - 9	7	KB0709
	9 - 11	7	KB0911
	11 - 13	7	KB1113
	13 - 15	7,5	KB1315
	15 - 18	8	KB1518
	17 - 20	8,5	KB1720
	20 - 23	9	KB2023
	25 - 28	10	KB2528
	28 - 31	10	KB2831
	31 - 34	10	KB3134
	34 - 37	10	KB3437
	37 - 40	10	KB3740
	40 - 43	10	KB4043
	43 - 46	10	KB4346



Hose Drum					
	Description	Connection	Working Length m	Working Pressure bar	Part Number
	- PU-Hose (9,0 x 14,5), black	Series 25KA	15	15	DST915-25
	- Casing made of polypropylene				
	- no mechanical guidance				
	- Completely assembled with				
	coupling and plug 25 series				
	- CE-certified				